Inverted Yield Curve

An Indicator to the Next Recession

Yiming Zhang April 2022 To Investment Committees

Structure of Analysis

- 01 Yield Curve Overview
- 02 Reasons We Care About Inverted Curve
- 03 Action Plans



Inverted Yield Curve? Powell's Response on March 21

Look at Short-Term Treasury Yield Curve for Recession Risk



March 21, 2022

38th Annual Economic Policy Conference National Association for Business Economics

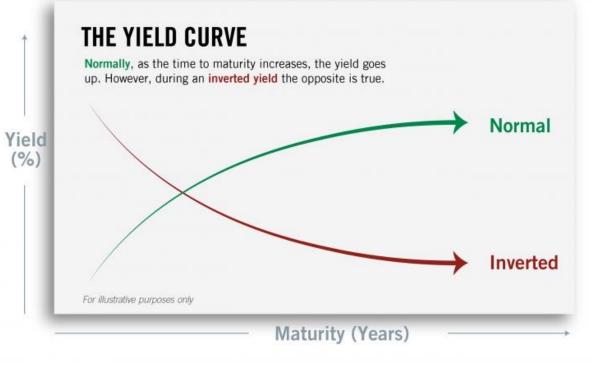
"

...look at the short – the first 18 months – of the yield curve...if it's **inverted**, that means the Fed's going to cut, which means the economy is weak.

"

Yield Curve: Interest Rates by Different Maturities

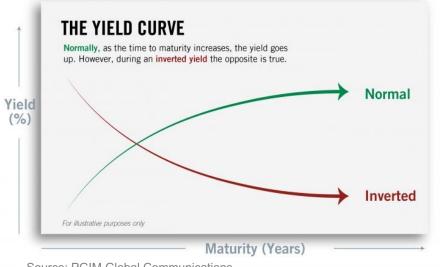
Different Shapes



Source: PGIM Global Communications

Yield Curve: Interest Rates by Different Maturities

Logic Behind Normal Shape



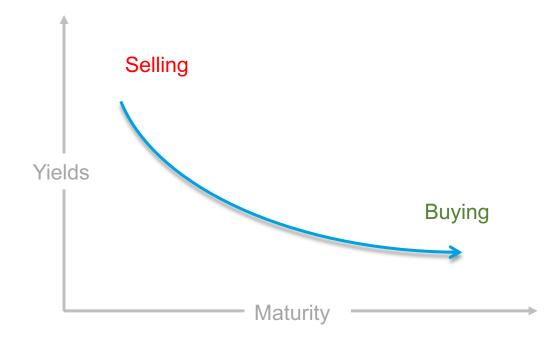
Source: PGIM Global Communications

Normal shape

- Higher liquidity compensation over time
- Higher compensation for defaults

Yield Curve: Interest Rates by Different Maturities

Logic Behind Inverted Shape



Inverted shape

- Worry about the recession
- Expect rate cuts
- Prefer Long-term bonds to lock the yields today

Historical Evidence of the Inverted Yield Curve

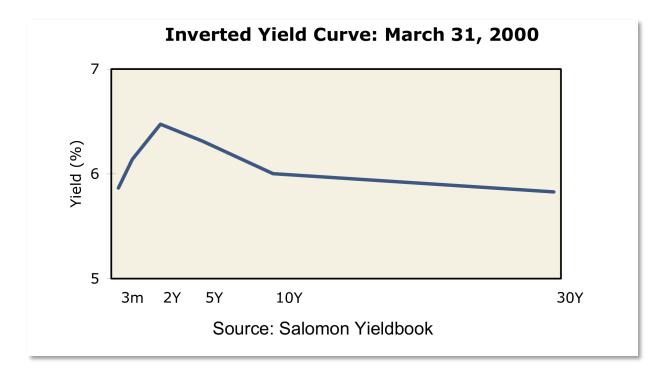
10Y-2Y Spread on Treasury Yield, Negative Before Recessions



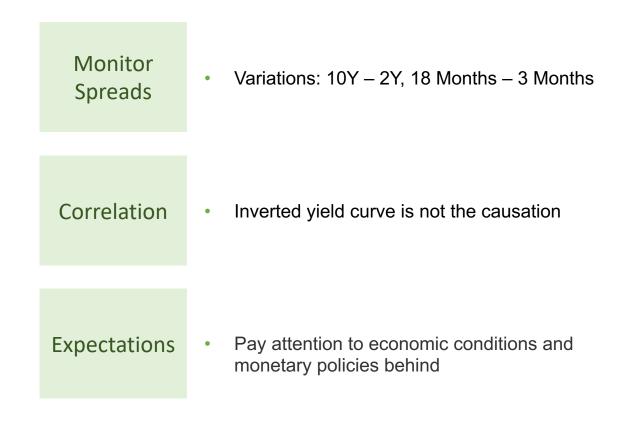
Source: gurufocus.com

Historical Evidence of the Inverted Yield Curve

Yield Curve 1Y Before Dotcom Tech Bubble



Action Plans: Understand and Monitor the Spreads Key Takeaways



Monitor the Inverted Yield Curve

Decision Matrix

| Decision Criteria | Inverted Yield Curve | No Assessment |
|----------------------|----------------------|---------------|
| Fit with Macro | | 8 |
| Competitive Edge | | 8 |
| Level of Risks | | 8 |
| Implementation Costs | | |
| Profitability | | |

Inverted Yield Curve

An Indicator to the Next Recession